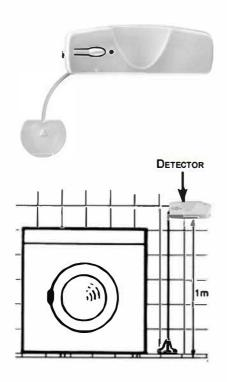
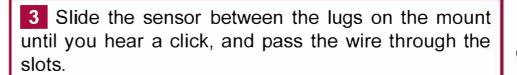
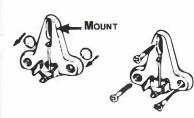
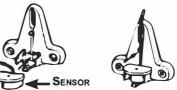
## Water leakage detector



- 1 Fix the sensor mount to the wall at floor level.
- 2 Mount the detector casing on the wall approximately 1 m above the floor.







- 4 Close the cover.
- 5 Test the detector:

Pour water between the sensor's 2 electrodes.

The indoor siren sounds quietly for 2 minutes.

To stop the alarm, press **OFF** on the remote control.

At the end of the test, remove the water and dry the electrodes.